

2010 Mid-Term Election Survey

G (mmar-
If you prefer to complete this survey online, you may do so at: http://ps.ucdavis.edu/electionstudy
Your access code is: {RespID}
Q1. What are the state and number of your U.S. House district?
State District number
Q2. What is your gender?
MaleFemale
Q3. How would you describe your personal party affiliation?
 Strong Democrat Democrat, not so strong Independent, leaning Democrat Independent Independent, leaning Republican Republican, not so strong Strong Republican Other (please specify)
Q4. How would you describe the partisan distribution of voters in your U.S. House district?
 Strongly Democratic Less Strongly Democratic Leaning Democratic Balanced Leaning Republican Less Strongly Republican Strongly Republican Not sure
Q5. Which of the following did you take part in during the 2008 House election campaign in your district? (Mark ALL that apply.)
 Voted Attempted to persuade people to vote for a certain candidate Attended political meetings, speeches, rallies, or other events in support of a certain candidate Wore a campaign button, placed a sticker on your car, or a sign in your window or in front

of your house

Gave money to a candidate

Other (please describe)

Worked for one of the parties of candidates

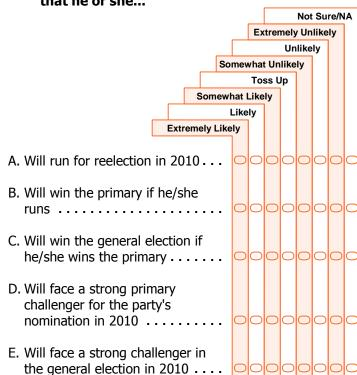
MARKING INSTRUCTIONS

- Use a No. 2 pencil or a blue or black ink pen only.
- Do not use pens with ink that soaks through the paper.
- Make solid marks that fill the response completely.
- Make no stray marks on this form.

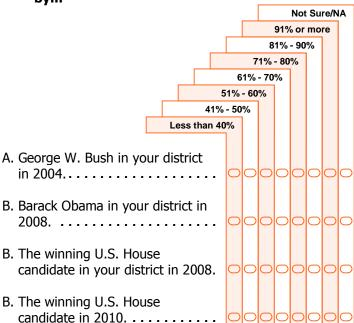
CORRECT: INCORRE

INCORRECT: \checkmark $\stackrel{\checkmark}{\boxtimes}$ $\stackrel{\bullet}{\bigcirc}$ $\stackrel{\bullet}{\bigcirc}$

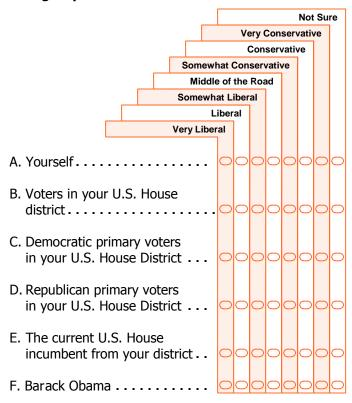
Q6. Please give your best estimate of how likely each of the following is for the incumbent U.S. House member in your district. How likely is it that he or she...



Q7. Please give your best estimate of the percentage of the vote that was/will be earned by...



Q8. How would you rate each of the following groups and individuals...



Q9. Please tell us about the level of each of the following economic indicators in your U.S. House district...

			Not Su							
		Much Better than the National Average								
		Better than the National Average								
			About Averag							
	W	orse than the	National Av	eraç	je					
ı	Much Worse	than the Nati	ional Avera	ge						
A. Average fa	mily inco	ome		0	0	0	0	0	0	
B. Home fore	closures			0	0	0	0	0	0	
C. Unemployr	ment rate	es		0	0	0	0	0	0	
D. Home sale	s			0	0	0	0	0	0	
E. Business c	losures.			0	0	0	0	0	0	

Q10. Approximately what percentage of residents in your U.S. House district identify themselves as Latino?

- 2% or less
- 3 5%
- 6 8%
- 9 11%
- 12 14%
- 15% or more

Q11. Please rate the following characteristics of the U.S. House incumbent in your district...

	Not Sure						re	
	Extre				emely Wea			
	•				Wea	ak I		
	Son	iew	nat Fa		ak]			
Somew	Somewhat Strong							
	Strong							
Extremely Str	ong]						
A. Personal integrity	0	0	0	0	0	0	0	0
B. Ability to raise funds from others.	0	0	0	0	0	0	0	0
C. Current name recognition	0	0	0	0	0	0	0	0
D. Ability to be persuasive in public .	0	0	0	0	0	0	0	0
E. Ability to run a professional campaign	0	0	0	0	0	0	0	0
F. Ability to work well with other leaders	0	0	0	0	0	0	0	0
G. Competence	0	0	0	0	0	0	0	0
H. Grasp of the issues	0	0	0	0	0	0	0	0
I. Ability to find solutions to problems	0	0	0	0	0	0	0	0
J. Qualifications to hold office	0	0	0	0	0	0	0	0
K. Legislative accomplishments in the House	0	0	0	0	0	0	0	0
L. Ability to bring federal funds to the district	0	0	0	0	0	0	0	0
M. Ability to provide constituency service	0	0	0	0	0	0	0	0
N. Overall strength as a campaigner.	0	0	0	0	0	0	0	0
O. Overall strength as a public			0		0		0	0

You have now reached the end of the survey.

Please place your completed survey in the postage paid envelope and return it to us as soon as possible

OR submit your responses online at

http://ps.ucdavis.edu/electionstudy

Thank you for your participation.